

# COUNTY OF BRANT OPP DETACHMENT BOARD Conseil du détachement du comté de brant de la police provinciale

BRANT COUNTY OPP DETACHMENT Détachement du comté de brant de la police provinciale

# County of Brant O.P.P. Detachment Board Agenda

Date: Tuesday, July 22, 2025

Time: 9:00 a.m.

Location:

Council Chambers 7 Broadway Street West

Paris, ON

Alternative formats and communication supports are available upon request. For more information, please contact the County of Brant Accessibility and Inclusion Coordinator at 519-442-7268 or by email <u>accessibility@brant.ca</u>

Pages

3 - 8

- 1. Attendance
- 2. Approval of Agenda Recommendation:

That the County of Brant O.P.P. Detachment Board agenda of July 22, 2025 be approved.

- 3. Declaration of Pecuniary Interests
- 4. Delegations / Petitions / Presentations
  - 4.1 Penny McVicar, Executive Director Victim Services of Brant

# 5. Adoption of Minutes from Previous Meetings

5.1 County of Brant O.P.P. Detachment Board Minutes of June 24, 2025 Recommendation:

That the County of Brant O.P.P. Detachment Board minutes of June 24, 2025, be approved.

- 6. Business Arising from the Minutes
- 7. Statistics

# 7.1 Brant County OPP Detachment Commander's Report Recommendation:

That the Brant County OPP Detachment Commander's Report of July 22, 2025 be received as information.

# 8. Staff Reports

## 9. Communications

## 10. Updates

- 10.1 Council Communication Councillor Peirce
- 10.2 OAPSB Zone 4 J Haley
- 10.3 Chair Update

## 11. In Camera

# 12. Next Meeting and Adjournment

Tuesday, September 23, 2025 at 9:00 a.m. in the County of Brant Council Chambers.



# COUNTY OF BRANT OPP DETACHMENT BOARD Conseil du détachement du comté de brant de la police provinciale

BRANT COUNTY OPP DETACHMENT Détachement du comté de brant de la police provinciale

# **County of Brant O.P.P. Detachment Board Minutes**

Date: Time: Location:	June 24, 2025 9:00 a.m. Council Chambers 7 Broadway Street West Paris, ON
Present:	Mayor Bailey, Councillor Peirce, Members Brown, Budreau, Haley, and Stryker
Staff:	Acting Inspector McTaggart - Brant OPP, Acting S/Sgt Coudenys – Brant OPP, Stevenson, and Pluck

Alternative formats and communication supports are available upon request. For more information, please contact the County of Brant Accessibility and Inclusion Coordinator at 519-442-7268 or by email <u>accessibility@brant.ca</u>

Member Haley in the Chair.

## 1. Attendance

Attendance was taken and introductions were made to Acting S/Sgt Coudenys.

## 2. Approval of Agenda

Chair Haley noted an item under Other Business.

Councillor Peirce noted an item to be added under In Camera.

Moved by Member Brown Seconded by Councillor Peirce

That the County of Brant O.P.P. Detachment Board agenda and addendum of June 24, 2025 be approved, as amended.

### Carried

## 3. Declaration of Pecuniary Interests

None.

## 4. Delegations / Petitions / Presentations

None.

## 5. Adoption of Minutes from Previous Meetings

## 5.1 County of Brant O.P.P. Detachment Board Minutes of May 27, 2025

Moved by Member Stryker Seconded by Mayor Bailey

That the County of Brant O.P.P. Detachment Board minutes of May 27, 2025, be approved.

## Carried

## 6. Business Arising from the Minutes

In response to questions, Acting S/Sgt Coudenys advised that no calls for service with regards to the missing plaques in Burford were received.

## 7. Statistics

## 7.1 Brant County OPP Detachment Commander's Report

Acting Inspector McTaggart presented the Detachment Commander's Report of June 24, 2025. Discussion was held on the following:

- Acting Inspector McTaggart advised of staffing updates at the detachment.
- Chair Haley provided an update from the OAPSB Conference with regards to the Detachment Commander's Report template, noting that work is being done to make the report the same across all detachments within Ontario. She further advised that a new database is being built to capture additional statistics which will be captured within the statistical report change.
- Discussion was held with regards to property crime, break and enters, and educating members of the public on locking doors.
- Discussion was held with regards to the trends in referrals to Victim Services, with the Board suggesting inviting a representative from Victim Services to attend the July or September Detachment Board meeting to answer further questions.

Moved by Mayor Bailey Seconded by Member Stryker

That the Brant County OPP Detachment Commander's Report of June 24, 2025 be received as information.

Carried

## 8. Staff Reports

## 8.1 RPT-0272-25 False Alarm Statistics - January to May, 2025

Cindy Stevenson, General Manager of Emergency & Protective Services appeared before the Board and presented an overview of the report. She advised that the public campaign to mitigate false alarms has launched, with a media release issued on June 4th and further messaging shared on social media. C. Stevenson further advised that the campaign was picked up by local newspapers and that the messaging is included in the spring O.P.P. and County of Brant summer newsletters, with monthly posts scheduled to follow on social media. C. Stevenson concluded with advising that warning letters to individual property owners are being finalized and that they will begin to be issued this summer, with site visits following the issuance of the letters.

Moved by Councillor Peirce Seconded by Member Brown

That Staff Report RPT-0272-25 "False Alarm Statistics – January to May, 2025" be received as information.

## Carried

## 8.2 <u>RPT-0273-25 2024 Budget Variance</u>

C. Stevenson appeared before the Board and advised that a year-to-date variance report will be brought forward to the July County of Brant O.P.P. Detachment Board meeting.

In response to questions, C. Stevenson provided an overview of items captured under the Public Relations and Awards account.

The Board further held discussion surrounding the online publication of the Brant O.P.P. Spring Dispatch newsletter and reviewing the amount of views the newsletter received online.

In response to further questions, C. Stevenson advised that any unspent funds from the Board's budget are moved to the County of Brant's general surplus account.

Moved by Councillor Peirce Seconded by Member Budreau

That Staff Report RPT-0273-25 "2024 Budget Variance" be received as information.

Carried

## 10. Other Business

Chair Haley advised that the Board had previously approved the purchase of a Vehicle Identification Number (VIN) reader as part of the 2024 budget, but the equipment was not acquired within the budget year. As a result, the Board will need to reapprove the purchase for inclusion within the 2025 budget.

Acting Inspector McTaggart highlighted the value and effectiveness of VIN readers in supporting investigations, particularly in addressing theft over \$5,000.00.

In response to questions, Acting Inspector McTaggart advised that the cost of the equipment would be under \$500.00.

Moved by Councillor Peirce Seconded by Member Brown

That the County of Brant O.P.P. Detachment Board approves the purchase of VIN reader scanning equipment.

## Carried

## 11. Updates

## 11.1 <u>Council Communication</u>

Chair Haley requested that the Council Communication include ongoing initiatives that County of Brant Council are undertaking to help in the community.

## 11.2 OAPSB Zone 4

Chair Haley advised that the September 10th OAPSB Zone 4 meeting is taking place in person in Woodstock, hosted by the Woodstock Police Services. She further noted that the November OAPSB Zone 4 meeting will be taking place virtually.

## 11.3 Chair Update

Chair Haley informed the board that hard copies of the Spring Dispatch newsletter are available at County of Brant offices, community centers, arenas, and libraries, and that the newsletter is also accessible online. She further provided an update on the Ontario Association of Police Services Boards (OAPSB) conference, noting that the organization will be rebranding as the Ontario Police Governance. Chair Haley further advised that, in accordance with the Community Safety and Policing Act, an annual report must be submitted to Council and preparation of this report is underway. She concluded with noting that the Special Olympics Ontario will take place from July 10 to July 13.

## 12. In Camera

Moved by Councillor Peirce Seconded by Member Stryker

That the County of Brant O.P.P. Detachment Board convene In Camera to discuss S.44(2)(b) personal matters about an identifiable individual, including members of the police service or any other employees of the board (Resident Complaint)

## Carried

The Board convened In Camera at 10:13 a.m. to discuss S.44(2)(b) personal matters about an identifiable individual, including members of the police service or any other employees of the board. This portion of the meeting is recorded in the Confidential – In Camera minutes of June 24, 2025. The Board reconvened in Open Session at 10:33 a.m. on a motion of Councillor Peirce and Mayor Bailey.

## 13. Next Meeting and Adjournment

The Board adjourned at 10:34 a.m. to meet again on Tuesday, July 22, 2025 at 9:00 a.m. at the County of Brant Council Chambers.

Secretary



# **BRANT DETACHMENT STATISTICS REPORT**

July 22<sup>nd</sup>, 2025



### OPP Detachment Board Report Collision Reporting System June 2025

Motor Vehicle Col	lisions b	у Туре					
		Ju	ne				June
Year	20	023	20	024	20	025	<b>Year</b> 2023 2024 2025
CollisionType	Incidents	% Change	Incidents	% Change	Incidents	% Change	
Fatal Injury	0	-100.0%	0		0		80
Non-Fatal Injury	5	25.0%	5	0.0%	5	0.0%	60
Property Damage Only	72	33.3%	60	-16.7%	62	3.3%	60
Total	77	30.5%	65	-15.6%	67	3.1%	
		Y	ГD				40
Year	20	)23	20	024	2	025	20
CollisionType	Incidents	% Change	Incidents	% Change	Incidents	% Change	5 5 5
Fatal Injury	2	0.0%	3	50.0%	1	-66.7%	000
Non-Fatal Injury	38	0.0%	43	13.2%	54	25.6%	-
Property Damage Only	365	23.7%	388	6.3%	352	-9.3%	Fatal Non-F Prope Injury Injury Dama
Total	405	20.9%	434	7.2%	407	-6.2%	Only

Data source (Collision Reporting System) date: 07-Jul-2025

Detachment: 6B - BRANT COUNTY Location code(s): 6B00 - BRANT COUNTY

Area(s): 6002 - Brant East, 6003 - Brant West, 6006 - Paris, 6007 - Brant North, 6930 - Hwy 24, 6931 - Hwy 403 Data source date: 07-Jul-2025



#### OPP Detachment Board Report Collision Reporting System June 2025

					June					
уре	Mo	tor Vehicle		Motorize	ed Snow Ve	hicle		Off-Ro	oad Vehicle	5
'ear	Alcohol/Drugs	Incidents	% Change	Alcohol/Drugs	Incidents	% Change	Alcohol/D	Drugs ]	Incidents	% Change
2023	0	0	-100.0%	0	0			0	0	
2024	0	0		0	0			0	0	
025	0	0			0			0	0	
					YTD					
уре	Мо	tor Vehicle		Motorize	ed Snow Ve	hicle		Off-Ro	oad Vehicle	5
'ear	Alcohol/Drugs	Incidents	% Change	Alcohol/Drugs	Incidents	% Change	Alcohol/D	orugs 1	Incidents	% Change
2023	0	2	0.0%	0	0			0	0	
2023	2	3	50.0%		0			0	0	
2024		1	-66.7%		-			0	0	
atal	ities in Deta	chment	Area - Pe	ersons Killed		•		· ·		
acar					June			-		
уре	Mo	tor Vehicle		Motoriz	ed Snow Ve	hicle		Off-Ro	oad Vehicl	e
rear	Persons Killed		Change	Persons Killed		hange	Persons			hange
2023										
	(		-100.0%	0				0		
2024 2025	0	)		0				0		
		· [						- 1		
5.000	Ma	tor Vehicle		Matavia	YTD	hiele	1		oad Vehicl	-
Туре	Persons Killed		Change	Persons Killed	ed Snow Ve	nicie Change	Persons			e Change
			nange							
redr	T Croons ranea	70 0	Jilange	Tersons Killeu	-70 C	andrige	FEISUIIS	Killeu	70 C	Linange
2023	2		0.0%	0	70 C		reisons	0	70 0	
2023 2024	2		0.0%	0				0	70 0	
Year 2023 2024 2025	2		0.0%	0				0	70 0	  
2023 2024 2025	2 3 1		0.0% 50.0% -66.7%	0				0	70 0	  
2023 2024 2025	2 3 1		0.0% 50.0% -66.7%	0 0 0				0	70 C	 
2023 2024 2025	2 3 1	actors in	0.0% 50.0% -66.7% <b>n Fatal M</b>	0 0 0 0 0				0 0 0	2024	
2023 2024 2025 <b>Prim</b> a	2 3 1 ary Causal F	actors in Jur	0.0% 50.0% -66.7% <b>n Fatal M</b>	0 0 0 0 0	Collision	  		0 0 0 YTD 2023		
2023 2024 2025 Prima	2 3 1 ary Causal F	actors in Jur	0.0% 50.0% -66.7% <b>h Fatal M</b> ne 23 202	0 0 0 0 0 0 0 0 0 0 0 0 0 0 0 0 0 0 0	Collision			0 0 0 YTD 2023	2024 0	   4 2025
2023 2024 2025 <b>Prima</b> Speed	2 3 ary Causal F ling ling % Change	actors in Jur	0.0% 50.0% -66.7% <b>h Fatal M</b> ne 23 202 0	0 0 0 0 0 0 0 0 0 0 0 0 0 0	Collision Spec	  15 eding		0 0 VTD 2023	2024 0	   4 2025 0 (
2023 2024 2025 Prima Speed Speed Distra	2 3 ary Causal F ling ling % Change cted	actors in Jur	0.0% 50.0% -66.7% <b>h Fatal M</b> ne 23 202 0 	0 0 0 0 0 0 0 0 0 0 0 0 0 0 0 0 0 0	Collision Spec Spec Dist	  ns eding eding % Chai racted	nge	0 0 0 YTD 2023 -100.0°	2024 0 %	4 2025 0 CC
2023 2024 2025 Prima Speed Distra	2 3 ary Causal F ling ling % Change	actors in Jur	0.0% 50.0% -66.7% <b>h Fatal M</b> ne 23 202 0  0	0 0 0 0 0 0 0 0 0 0 0 0 0 0 0 0 0 0	Collision Spec Distr Distr	  ns eding eding % Chai	nge	0 0 0 YTD 2023 -100.00	2024 0 % 0	4 2025 0 CC 
2023 2024 2025 Prima Speed Distra Distra	2 3 1 ary Causal F ling ling % Change cted cted % Change	actors in Jur 20	0.0% 50.0% -66.7% <b>h Fatal M</b> he 23 202 0  0 	0 0 0 0 0 0 0 0 0 0 0 0 0 0 0 0 0 0 0	Collision Spec Distr Distr Alco	eding eding % Chai racted racted % Cha	nge	0 0 0 YTD 2023 -100.00	0 % 0  0	4 2025 0 CC 
2023 2024 2025 Prima Speed Speed Distra Distra Alcoho	2 3 1 ary Causal F ling % Change cted cted % Change ol/Drugs ol/Drugs % Change	actors in Jur 20	0.0% 50.0% -66.7% <b>h Fatal M</b> he 23 202 0  0  0	0 0 0 0 0 0 0 0 0 0 0 0 0 0 0 0 0 0 0	Collision Spec Distr Distr Alco	eding eding % Chai racted racted % Cha holDrugs holDrugs % %	nge	0 0 0 YTD 2023 -100.0°	0 % 0  0	4 2025 0 CC 
2023 2024 2025 Prima Speed Distra Distra Alcoho Wildlif	2 3 1 ary Causal F ling % Change cted cted % Change ol/Drugs ol/Drugs % Change	actors in Jur 20	0.0% 50.0% -66.7% <b>h Fatal M</b> he 23 202 0  0  0 	0 0 0 0 0 0 0 0 0 0 0 0 0 0 0 0 0 0 0	Collision Spec Dist Dist Alco Wild	eding eding % Chai racted racted % Cha holDrugs holDrugs % %	nge 1 ange 2 Change 1	0 0 0 YTD 2023 -100.0°	0 % 0 0 ~- 0 %	4 2025 0 CC 
2023 2024 2025 Prima Speed Distra Distra Distra Alcoho Wildliff Wildliff	2 3 1 ary Causal F ling % Change cted cted % Change ol/Drugs ol/Drugs % Chan fe % Change	actors in Jur 20	0.0% 50.0% -66.7% <b>h Fatal M</b> he 23 202 0  0  0  0  0	0 0 0 0 0 0 0 0 0 0 0 0 0 0 0 0 0 0 0	Collision Spee Dist Dist Alco Wild Wild NoS	eding eding % Char racted % Char holDrugs % h holDrugs % f life life % Charg eatbeltYTD	nge i ange i Change i ie	0 0 0 YTD 2023 -100.0°	0 % 0  0 % 0	Image: Constraint of the second sec
2023 2024 2025 Prima Speed Distra Distra Distra Alcoho Wildliff Wildliff NoSea	2 3 1 ary Causal F ling % Change cted cted % Change ol/Drugs ol/Drugs % Chan fe % Change	actors in Jur 20	0.0% 50.0% -66.7% <b>h Fatal M</b> he 23 202 0  0  0  0  0 	0 0 0 0 0 0 0 0 0 0 0 0 0 0 0 0 0 0 0	Collision Spee Dist Dist Alco Wild Wild NoS	eding eding % Chai acted racted % Chai holDrugs holDrugs % f life	nge i ange i Change i ie	0 0 0 YTD 2023 -100.0°	0 2024 0 % 0  0 % 0   	Image: Constraint of the second sec
2023 2024 2025 Prima Speed Distra Distra Alcoho Wildliff Wildliff Wildliff NoSea	2 3 1 ary Causal F ling % Change cted cted % Change ol/Drugs ol/Drugs % Char fe % Change atbelt	actors in Jur 20	0.0% 50.0% -66.7% <b>h Fatal M</b> he 23 202 0  0  0  0  0 	0 0 0 0 0 0 0 0 0 0 0 0 0 0 0 0 0 0 0	Collision Spec Dist Dist Alco Wild Wild NoS NoS	eding eding % Char racted % Char holDrugs % h holDrugs % f life life % Charg eatbeltYTD	nge i ange i Change i ie	0 0 0 YTD 2023 -100.0°	0 2024 0 % 0  0 % 0   	Image: Constraint of the second sec
2023 2024 2025 Prima Speed Distra Alcoho Wildliff NoSea NoSea	2 3 1 ary Causal F ling % Change cted cted % Change ol/Drugs ol/Drugs % Char fe % Change atbelt	actors in Jur 20	0.0% 50.0% -66.7% <b>h Fatal M</b> he 23 202 0  0  0  0  0 	0 0 0 0 0 0 0 0 0 0 0 0 0 0 0 0 0 0 0	Collision Spec Dist Dist Alco Wild Wild NoS	eding eding % Char racted % Char holDrugs % h holDrugs % f life life % Charg eatbeltYTD	nge i ange i Change i ie	0 0 0 YTD 2023 -100.0°	0 2024 0 % 0  0 % 0   	Image: Constraint of the second sec
2023 2024 2025 Prima Speed Distra Alcoho Wildliff NoSea NoSea	2 3 1 ary Causal F ling % Change cted cted % Change ol/Drugs ol/Drugs % Char fe % Change atbelt	actors in Jur 20	0.0% 50.0% -66.7% <b>h Fatal M</b> he 23 202 0  0  0  0  0 	0 0 0 0 0 0 0 0 0 0 0 0 0 0 0 0 0 0 0	Collision Spec Dist Dist Alco Wild Wild NoS NoS	eding eding % Char racted % Char holDrugs % h holDrugs % f life life % Charg eatbeltYTD	nge i ange i Change i ie	0 0 0 YTD 2023 -100.0°	0 2024 0 % 0  0 % 0   	Image: Constraint of the second sec
2023 2024 2025 Prima Speed Distra Alcoho Wildliff NoSea NoSea	2 3 1 ary Causal F ling % Change cted cted % Change ol/Drugs ol/Drugs % Char fe % Change atbelt	actors in Jur 20	0.0% 50.0% -66.7% <b>h Fatal M</b> he 23 202 0  0  0  0  0 	0 0 0 0 0 0 0 0 0 0 0 0 0 0 0 0 0 0 0	Collision Spec Dist Dist Alco Wild Wild NoS NoS	eding eding % Char racted % Char holDrugs % h holDrugs % f life life % Charg eatbeltYTD	nge i ange i Change i ie	0 0 0 YTD 2023 -100.0°	0 2024 0 % 0  0 % 0   	Image: Constraint of the second sec
2023 2024 2025 Frima Speed Distra Distra Distra Alcoho Wildliff Wildliff Wildliff Wildliff	2 3 1 ary Causal F ling % Change cted cted % Change ol/Drugs ol/Drugs % Char fe % Change atbelt	actors in Jur 20	0.0% 50.0% -66.7% <b>h Fatal M</b> he 23 202 0  0  0  0  0 	0 0 0 0 0 0 0 0 0 0 0 0 0 0 0 0 0 0 0	Collision Spec Dist Dist Alco Wild Wild NoS NoS	eding eding % Char racted % Char holDrugs % h holDrugs % f life life % Charg eatbeltYTD	nge i ange i Change i ie	0 0 0 YTD 2023 -100.0°	0 2024 0 % 0  0 % 0   	         
2023 2024 2025 Frima Speed Distra Distra Distra Alcoho Wildliff Wildliff Wildliff Wildliff	2 3 1 ary Causal F ling % Change cted cted % Change ol/Drugs ol/Drugs % Char fe % Change atbelt	actors in Jur 20	0.0% 50.0% -66.7% <b>h Fatal M</b> he 23 202 0  0  0  0  0 	0 0 0 0 0 0 0 0 0 0 0 0 0 0 0 0 0 0 0	Collision Spec Dist Dist Alco Wild Wild NoS NoS	eding eding % Char racted % Char holDrugs % h holDrugs % f life life % Charg eatbeltYTD	nge i ange i Change i ie	0 0 0 YTD 2023 -100.0°	0 2024 0 % 0  0 % 0   	       
2023 2024 2025 Frima Speed Distra Distra Distra Alcoho Wildliff Wildliff Wildliff Wildliff	2 3 1 ary Causal F ling % Change cted cted % Change ol/Drugs ol/Drugs % Char fe % Change atbelt	actors in Jur 20	0.0% 50.0% -66.7% <b>h Fatal M</b> he 23 202 0  0  0  0  0 	0 0 0 0 0 0 0 0 0 0 0 0 0 0 0 0 0 0 0	Collision Spec Dist Dist Alco Wild Wild NoS NoS	eding eding % Char racted % Char holDrugs % h holDrugs % f life life % Charg eatbeltYTD	nge i ange i Change i ie	0 0 0 YTD 2023 -100.0°	0 2024 0 % 0  0 % 0   	 2 0 0 0 0 0 0 0 0 0 0 0 0 0 0 0 0 0 0 0
2023 2024 2025 Prima Speed Distra Distra Distra Alcoho Wildliff Wildliff NoSea	2 3 1 ary Causal F ling % Change cted % Change ol/Drugs ol/Drugs % Change ré e % Change atbelt atbelt YoY%	actors in Jur 20	0.0% 50.0% -66.7% <b>h Fatal M</b> he 23 202 0  0  0  0  0 	0 0 0 0 0 0 0 0 0 0 0 0 0 0 0 0 0 0 0	Collision Spec Dist Dist Alco Wild Wild NoS NoS	eding eding % Char racted % Char holDrugs % h holDrugs % f life life % Charg eatbeltYTD	nge i ange i Change i ie	0 0 0 YTD 2023 -100.0°	0 2024 0 % 0  0 % 0   	       

Data source (Collision Reporting System) date: 07-Jul-2025

Detachment: 6B - BRANT COUNTY

Location code(s): 6B00 - BRANT COUNTY

Area(s): 6002 - Brant East, 6003 - Brant West, 6006 - Paris, 6007 - Brant North, 6930 - Hwy 24, 6931 - Hwy 403 Data source date: 07-Jul-2025



	and Provin	cial Sta	tute Cha	araes L	.aid							
				-	lune							
Year		2023		-	2024	L			2025			
ChargeCategory1	Offenc		% Change	Offence	e Count	% Ch	ange	Offence	Count		nange	
Criminal Code Non-	Traffic	39	-73.6%		81	10	7.7%		36	-5	5.6%	
Criminal Code Traff		17	142.9%		24		1.2%		10		8.3%	
Highway Traffic Act	:	555	32.1%		344	-3	8.0%		308	-1	.0.5%	
Liquor Licence Act		9	80.0%		4	-5	5.6%		0	-10	0.0%	
Other Violations		34	-17.1%		30		1.8%		25		.6.7%	
Total		654	5.3%		483	-26	5.1%		379	-21	1.5%	
				,	YTD							
Year		2023			2024				2025			
ChargeCategory1	Offenc	e Count	% Change	Offence	e Count	% Ch	ange	Offence	Count	% Cł	nange	
Criminal Code Non-		285	-35.1%		261		8.4%		197		4.5%	
Criminal Code Traff		108	52.1%		110		1.9%		96		2.7%	
Highway Traffic Act		3,738	32.5%		2,242		0.0%		2,756		2.9%	
Liquor Licence Act		21	-22.2%		22		4.8%		8		53.6%	
Other Violations		282	12.8%		189		3.0%		200		5.8% 5.3%	
Total		4,434	22.9%		<b>2,824</b>	-30	5.3%		3,257	13	5.5%	
<u>ເ</u>	344 308 ghway Traffic Act		81 36 minal Code	•••••	4 30 Other Viola	25 ations	•••••	17 24 iminal Co				4 0
Traffic Related	l Charges											
				J	lune							
Year	202	3			une							
ChargeCategory2				2024				2025	5			
	Offence Count	% Chan	ge Offenc	2024 e Count	1	nge (	Offence	2025 e Count	5 % Chai	nge		
Speeding	Offence Count 266	% Chan -14.2	-		1		Offence			-		
Speeding Seatbelt	266 8	-14.2 166.7	% %	e Count 191 4	1 % Char -28. -50.	2% 0%	Offence	e Count 144 10	% Char -24. 150.	6% 0%		
Seatbelt Impaired	266 8 14	-14.2 166.7 180.0	% % %	e Count 191 4 16	4 % Char -28. -50. 14.	2% 0% 3%	Offence	e Count 144 10 8	% Char -24. 150. -50.	6% 0% 0%		
Seatbelt	266 8	-14.2 166.7	% % %	e Count 191 4	4 % Char -28. -50. 14.	2% 0%	Offence	e Count 144 10	% Char -24. 150.	6% 0% 0%		
Seatbelt Impaired	266 8 14 6	-14.2 166.7 180.0 500.0	% % %	e Count 191 4 16 10	4 % Char -28. -50. 14. 66. YTD	2% 0% 3%	Offence	e Count 144 10 8 7	% Chai -24. 150. -50. -30.	6% 0% 0%		
Seatbelt Impaired Distracted Year	266 8 14 6 202	-14.2 166.7 180.0 500.0	% % % %	e Count 191 4 16 10 2024	4 % Char -28. -50. 14. 66. YTD	2% 0% 3% 7%		e Count 144 10 8 7	% Chai -24. 150. -50. -30.	6% 0% 0%		
Seatbelt Impaired Distracted Year ChargeCategory2	266 8 14 6 202 Offence Count	-14.2 166.7 180.0 500.0	%	e Count 191 4 16 10 202 <sup>2</sup> e Count	4 % Char -28. -50. 14. 66. YTD 4 % Char	2% 0% 3% 7% nge		e Count 144 10 8 7 2025 e Count	% Char -24. 150. -50. -30.	6% 0% 0% 0%		_
Seatbelt Impaired Distracted Year ChargeCategory2 Speeding	266 8 14 6 202 Offence Count 2,170	-14.2 166.7 180.0 500.0 3 % Chan 7.3	%	e Count 191 4 16 10 202 <sup>2</sup> e Count 1,452	4 % Char -28. -50. 14. 66. YTD 4 % Char -33.	2%   0%   3%   7%   nge   1%		e Count 144 10 8 7 2025 e Count 1,455	% Chai -24. 150. -50. -30. % Chai 0.	6% 0% 0% 0%		_
Seatbelt Impaired Distracted Year ChargeCategory2 Speeding Seatbelt	266 8 14 6 202 Offence Count 2,170 33	-14.2 166.7 180.0 500.0 3 % Chan 7.3 230.0	96 0ffenc 97 0ffenc 98 97 0ffenc	e Count 191 4 16 10 2024 e Count 1,452 15	4 % Char -28. -50. 14. 66. YTD 4 % Char -33. -54.	2%   0%   3%   7%   nge   1%   5%		e Count 144 10 8 7 2025 e Count 1,455 27	% Chai -24. 150. -50. -30. % Chai % Chai 0. 80.	6% 0% 0% 0%		
Seatbelt Impaired Distracted Year ChargeCategory2 Speeding Seatbelt Impaired	266 8 14 6 202 Offence Count 2,170 33 69	-14.2 166.7 180.0 500.0 3 % Chan 7.3 230.0 50.0	%	e Count 191 4 16 10 2024 e Count 1,452 15 63	4 % Char -28. -50. 14. 66. YTD 4 % Char -33. -54. -8.	2%   0%   3%   7%   nge   1%   5%   7%		e Count 144 10 8 7 2025 e Count 1,455 27 67	% Char -24. 150. -50. -30. % Char 0. 80. 6.	6% 0% 0% 0% 2% 0% 3%		
Seatbelt Impaired Distracted Year ChargeCategory2 Speeding Seatbelt	266 8 14 6 202 Offence Count 2,170 33	-14.2 166.7 180.0 500.0 3 % Chan 7.3 230.0	%	e Count 191 4 16 10 2024 e Count 1,452 15	4 % Char -28. -50. 14. 66. YTD 4 % Char -33. -54.	2%   0%   3%   7%   nge   1%   5%   7%		e Count 144 10 8 7 2025 e Count 1,455 27	% Char -24. 150. -50. -30. % Char 0. 80. 6.	6% 0% 0% 0%		
Seatbelt Impaired Distracted Year ChargeCategory2 Speeding Seatbelt Impaired Distracted Year • 2023 • 202	266 8 14 6 202 0ffence Count 2,170 33 69 23 4 ● 2025 266 191	-14.2 166.7 180.0 500.0 3 % Chan 7.3 230.0 50.0	%	e Count 191 4 16 10 2024 e Count 1,452 15 63 19	4 % Char -28. -50. 14. 66. YTD 4 % Char -33. -54. -8.	2%   0%   3%   7%   nge   1%   5%   7%		e Count 144 10 8 7 2025 e Count 1,455 27 67	% Char -24. 150. -50. -30. % Char 0. 80. 6.	6% 0% 0% 0% 2% 0% 3%		
Seatbelt Impaired Distracted Year ChargeCategory2 Speeding Seatbelt Impaired Distracted Year • 2023 • 202	266 8 14 6 202 0ffence Count 2,170 33 69 23 4 ● 2025 266 191	-14.2 166.7 180.0 500.0 3 % Chan 7.3 230.0 50.0 228.6	%         %           %	e Count 191 4 16 10 2024 e Count 1,452 63 19 J	4 % Char -28. -50. 14. 66. YTD 4 % Char -33. -54. -8. -17.	2%   3%   7%   1%   1%   5%   7%   4%	Dffence	2 Count 144 10 8 7 2025 2 Count 1,455 27 67 24	% Char -24. 150. -50. -30. % Char 0. 80. 6.	6% 0% 0% 0% 0% 2% 0% 0% 3% 3%	4	10
Seatbelt Impaired Distracted Year ChargeCategory2 Speeding Seatbelt Impaired Distracted Year 2023 2022	266 8 14 6 202 0ffence Count 2,170 33 69 23 4 ● 2025 266 191	-14.2 166.7 180.0 500.0 3 % Chan 7.3 230.0 50.0 228.6	%         %           %         %	e Count 191 4 16 10 2024 e Count 1,452 15 63 19	4 % Char -28. -50. 14. 66. YTD 4 % Char -33. -54. -8. -17.	2%   0%   3%   7%   nge   1%   5%   7%		2 Count 144 10 8 7 2025 2 Count 1,455 27 67 24 7	% Char -24. 150. -50. -30. % Char 0. 80. 6.	8	4 Seatbelt	10

## Detachment: 6B - BRANT COUNTY

Location code(s): 6B00 - BRANT COUNTY

Area(s): 6002 - Brant East, 6003 - Brant West, 6006 - Paris, 6007 - Brant North, 6930 - Hwy 24, 6931 - Hwy 403 Data source date: 7-Jul-25

Report Generated on: 08-Jul-2025 2:12:50 PM

Page 12 of 25



	eting Wa				Jur
N/		20	24		
Year		Total	24 % Change	Total	2025 % Change
Туре					
Warnir	ng	146	-28.8%	163	11.6%
					YT
Year		20	24		2025
Туре		Total	% Change	Total	% Change
Warnin	ıg	1,113	-21.8%	947	-14.9%
					Jun
Туре 🤇	Warning				Jun
150	Warning	146			Jun
150	Warning	146			Jun
sbuint 150	Warning	146			Jun

Note: The eTicketing system was not fully implemented until the end of 2022, therefore data is only available beginning in 2023. % Change in 2023 may appear higher in this report due to the incomplete 2022 data.

Detachment: 6B - BRANT COUNTY Location code(s): 6B00 - BRANT COUNTY

Area(s): 6002 - Brant East, 6003 - Brant West, 6006 - Paris, 6007 - Brant North, 6930 - Hwy 24, 6931 - Hwy 403 Data source date: 7-Jul-25

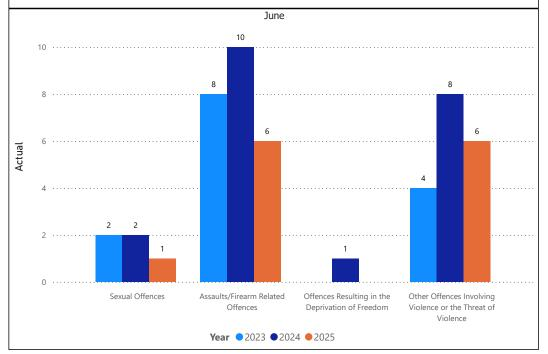


#### **Violent Crime**

		June				
Year		2023		2024		2025
ViolationGrp	Actual	% Change	Actual	% Change	Actual	% Change
Homicides	0		0		0	
Other Offences Causing Death	0		0		0	
Attempted Murder	0		0		0	
Sexual Offences	2	100.0%	2	0.0%	1	-50.0%
Assaults/Firearm Related Offences	8	14.3%	10	25.0%	6	-40.0%
Offences Resulting in the Deprivation of Freedom	0	-100.0%	1		0	-100.0%
Robbery	0		0		0	
Other Offences Involving Violence or the Threat of Violence	4	-20.0%	8	100.0%	6	-25.0%
Offences in Relation to Sexual Services	0		0		0	
Total	14	0.0%	21	50.0%	13	-38.1%

#### YTD

Year		2023		2024		2025
ViolationGrp	Actual	% Change	Actual	% Change	Actual	% Change
Homicides	0		0		0	
Other Offences Causing Death	0		0		0	
Attempted Murder	0		0		0	
Sexual Offences	19	90.0%	15	-21.1%	9	-40.0%
Assaults/Firearm Related Offences	61	24.5%	52	-14.8%	43	-17.3%
Offences Resulting in the Deprivation of Freedom	2	-33.3%	1	-50.0%	0	-100.0%
Robbery	1	0.0%	1	0.0%	0	-100.0%
Other Offences Involving Violence or the Threat of Violence	28	16.7%	33	17.9%	34	3.0%
Offences in Relation to Sexual Services	0		0		0	
Total	111	27.6%	102	-8.1%	86	-15.7%



#### Detachment: 6B - BRANT COUNTY

Location code(s): 6B00 - BRANT COUNTY

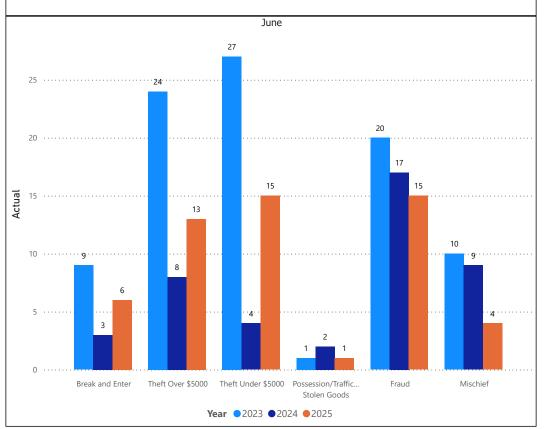
Area(s): 6002 - Brant East, 6003 - Brant West, 6006 - Paris, 6007 - Brant North, 6930 - Hwy 24, 6931 - Hwy 403 Data source date: 07-Jul-2025



#### **Property Crime**

		Jur	ne				
Year	Ĩ	2023		2024	2025		
ViolationGrp	Actual	% Change	Actual	% Change	Actual	% Change	
Arson	0		0		0		
Break and Enter	9	-30.8%	3	-66.7%	6	100.0%	
Theft Over \$5000	24	14.3%	8	-66.7%	13	62.5%	
Theft Under \$5000	27	17.4%	4	-85.2%	15	275.0%	
Possession/Trafficking Stolen Goods	1	0.0%	2	100.0%	1	-50.0%	
Fraud	20	122.2%	17	-15.0%	15	-11.8%	
Mischief	10	-28.6%	9	-10.0%	4	-55.6%	
Total	91	12.3%	43	-52.7%	54	25.6%	

		YTI	)				
Year		2023		2024	2025		
ViolationGrp	Actual	% Change	Actual	% Change	Actual	% Change	
Arson	2	100.0%	2	0.0%	1	-50.0%	
Break and Enter	51	15.9%	24	-52.9%	30	25.0%	
Theft Over \$5000	71	-25.3%	35	-50.7%	64	82.9%	
Theft Under \$5000	112	-18.2%	59	-47.3%	64	8.5%	
Possession/Trafficking Stolen Goods	3	-50.0%	8	166.7%	3	-62.5%	
Fraud	85	49.1%	102	20.0%	78	-23.5%	
Mischief	65	-12.2%	64	-1.5%	35	-45.3%	
Total	389	-6.0%	294	-24.4%	275	-6.5%	



### Detachment: 6B - BRANT COUNTY

Location code(s): 6B00 - BRANT COUNTY

Area(s): 6002 - Brant East, 6003 - Brant West, 6006 - Paris, 6007 - Brant North, 6930 - Hwy 24, 6931 - Hwy 403 Data source date: 07-Jul-2025

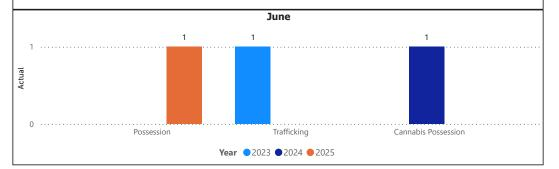


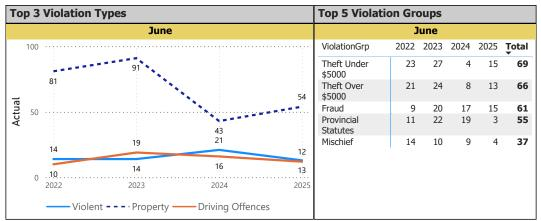
#### **Drug Crime**

Drug Crime						
		Ju	ıne			
Year		2023		2024		2025
ViolationGrp	Actual	% Change	Actual	% Change	Actual	% Change
Possession	0		0		1	
Trafficking	1	0.0%	0	-100.0%	0	
Importation & Production	0		0		0	
Cannabis Possession	0		1		0	-100.0%
Cannabis Distribution	0	-100.0%	0		0	
Cannabis Sale	0		0		0	
Cannabis Importation & Exportation	0		0		0	
Cannabis Production	0		0		0	
Other Cannabis Violations	0		0		0	
Total	1	-50.0%	1	0.0%	1	0.0%

#### YTD

Year		2023		2024		2025
ViolationGrp	Actual	% Change	Actual	% Change	Actual	% Change
Possession	5	25.0%	3	-40.0%	1	-66.7%
Trafficking	1	-66.7%	0	-100.0%	4	
Importation & Production	0		0		0	
Cannabis Possession	0		1		0	-100.0%
Cannabis Distribution	1	0.0%	0	-100.0%	0	
Cannabis Sale	0		0		0	
Cannabis Importation & Exportation	0		0		0	
Cannabis Production	0		0		0	
Other Cannabis Violations	0		0		0	
Total	7	-12.5%	4	-42.9%	5	25.0%





#### Detachment: 6B - BRANT COUNTY

Location code(s): 6B00 - BRANT COUNTY

Area(s): 6002 - Brant East, 6003 - Brant West, 6006 - Paris, 6007 - Brant North, 6930 - Hwy 24, 6931 - Hwy 403 Data source date: 07-Jul-2025



				June			
Year		2023	5	2024	-	2025	
Violation_rollup	Actual	% Change	Actual	% Change		% Change	
Other	11	22.2%	12	9.1%	7	-41.7%	
Fed Statutes	0		0		0		
Prov Statutes	22	100.0%	19	-13.6%	3	-84.2%	
Driving Offences	19	90.0%	16	-15.8%	12	-25.0%	
Total	52	73.3%	47	-9.6%	22	-53.2%	
				YTD			
Year		2023		2024		2025	
Violation_rollup	Actual	% Change	Actual	% Change	Actual	% Change	
Other	61	-3.2%	-				-
Fed Statutes	0	-100.0%					
Prov Statutes	91	13.8%	-		_		
Driving Offences Total	94 <b>246</b>	46.9% 18.3%		-	-		_
TOLAI	240	10.3%	230	-4.170	144	-39.0%	
20				22 ····1	9 · · · · ·		19
					9		16
15					9		
15					9		16
					9		16
15		12				3	16
15	11	12					16

Detachment: 6B - BRANT COUNTY Location code(s): 6B00 - BRANT COUNTY

Area(s): 6002 - Brant East, 6003 - Brant West, 6006 - Paris, 6007 - Brant North, 6930 - Hwy 24, 6931 - Hwy 403 Data source date: 07-Jul-2025



Clearance R	Rate									
					June					
Year		20	)23	2	2024	2	2025			
		%	% Change	%	% Change	%	% Change			
Violent		64.3%	125.0%	76.2%	18.5%	84.6%	11.1%			
Property		13.2%	18.7%	20.9%	58.7%	5.6%	-73.5%			
Other		63.6%	-18.2%	50.0%	-21.4%	57.1%	14.3%			
Drugs		0.0%	-100.0%	0.0%		0.0%				
Fed Statutes										
Prov Statutes		100.0%	0.0%	94.7%	-5.3%	66.7%	-29.6%			
Driving Offence	es	52.6%	31.6%	62.5%	18.8%	41.7%	-33.3%			
					YTD					
Voor		21	ດາວ				2025			
Year			023	1	2024		2025			
Violation_rollup	ו	%	% Change	%	% Change	%	% Change			
Violent		68.5%	14.6%	69.6%	1.7%	60.5%	-13.1%			
Property		13.9%	-5.8%	12.9%	-6.9%	11.3%	-12.8%			
Other		59.0%	-13.5%	42.5%	-28.0%	50.0%	17.7%			
Drugs		85.7%	-14.3%	50.0%	-41.7%	60.0%	20.0%			
Fed Statutes			-100.0%							
Prov Statutes		96.7%	6.0%	91.9%	-5.0%	97.8%	6.4%			
Driving Offence	es	56.4%	-14.1%	53.9%	-4.3%	68.4%	26.9%			
<b>Year</b> • 2023					June		100.0%			
			%		June			94.7%		
100%		84.6			June					
		84.6			June					
100%		84.6								
100% ······		84.6			G3.6%					
100% ······		84.6			63.6%					.5%
arance Kate		84.6			63.6%					.5%
ClearanceRate		84.6			63.6%				62	.5%
arance Kate		84.6			63.6%				62	
ClearanceRate		84.6	%	20.9%	63.6%				62	
Creatancedate Ceatancedate 600 000 000 000 000 000 000 000 000 00		84.6	%		63.6%		%		52.6%	

Detachment: 6B - BRANT COUNTY

Location code(s): 6B00 - BRANT COUNTY

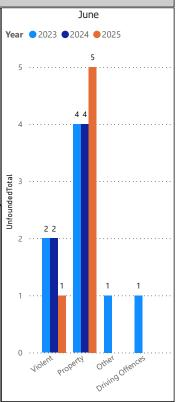
Area(s): 6002 - Brant East, 6003 - Brant West, 6006 - Paris, 6007 - Brant North, 6930 - Hwy 24, 6931 - Hwy 403 Data source date: 07-Jul-2025



Unfounded

	Jun	e				
	2023		2024		2025	Year
Count	% Change	Count	% Change	Count	% Change	
2		2	0.0%	1	-50.0%	5
4	100.0%	4	0.0%	5	25.0%	
1	-66.7%	0	-100.0%	0		
0		0		0		
0		0		0		
0		0		0		4
1		0	-100.0%	0		
8	60.0%	6	-25.0%	6	0.0%	
						E fal
						nfoundedTotal 
						nde
	YIL	נ				lou
	Count 2 4 1 0 0 0 0 1	U23           Count         % Change           2            4         100.0%           1         -66.7%           0            0         0           1            8         660.0%	% Change         Count           2          2           4         100.0%         4           1         -66.7%         0           0          0           0          0           0          0           0          0           1          0           0          0           0          0	JU23         JU24           Count         % Change         Count         % Change           2          2         0.0%           4         100.0%         4         0.0%           4         100.0%         4         0.0%           1         -66.7%         0         -100.0%           0          0            0          0            1          0            1          0            8         60.0%         6         -25.0%	U23         U24         Ount           % Change         Count         % Change         Count           2          2         0.0%         1           4         100.0%         4         0.0%         5           1         -66.7%         00         -100.0%         0           0	U23         U24         U25           Count         % Change         Count         % Change         Count         % Change           2          2         0.0%         1         -50.0%           4         100.0%         4         0.0%         5         25.0%           1         -66.7%         0         -100.0%         0            0          0          0            0          0          0            1          0          0            1          0          0            1          0          0            8         60.0%         6         -25.0%         6         0.0%

		ΥT	D						
Year		2023		2024		2025			
Violation_rollup	Count	% Change	Count	% Change	Count	% Change			
Violent	10	66.7%	12	20.0%	7	-41.7%			
Property	47	80.8%	27	-42.6%	21	-22.2%			
Other	5	-37.5%	3	-40.0%	8	166.7%			
Drugs	0		0		0				
Fed Statutes	1		0	-100.0%	0				
Prov Statutes	0		0		0				
Driving Offences	1		0	-100.0%	1				
Total	64	60.0%	42	-34.4%	37	-11.9%			



Detachment: 6B - BRANT COUNTY Location code(s): 6B00 - BRANT COUNTY

Area(s): 6002 - Brant East, 6003 - Brant West, 6006 - Paris, 6007 - Brant North, 6930 - Hwy 24, 6931 - Hwy 403 Data source date: 07-Jul-2025



<b>Public Compla</b>	aints (	Detachm	ent Le	evel Only)	)										
			June									lune			
Year		2023		2024		2025		Yea	r 🔵	2023	•202	24	5		
INCIDENT_TYPE	Count	% Change	Count	% Change	Count	% Change				2020	- 201				
Conduct	2	100.0%	0	-100.0%	1				2	2					
Policy	0		0		0				2						
Service	0		0		0										
Total	2	100.0%	0	-100.0%	1			s							
			YTD					Complaints			1				
Year		2023		2024		2025		mo	1	• •					
INCIDENT_TYPE	Count	% Change	Count	% Change	Count	% Change	•								
Conduct	4	0.0%	1	-75.0%	5	400.0%									
Policy	0		0		0		•								
Service	0		0		0				0		0	000	0	00	
Total	4	0.0%	1	-75.0%	5	400.0%	-		0	Cor	nduct	Policy	S	Service	

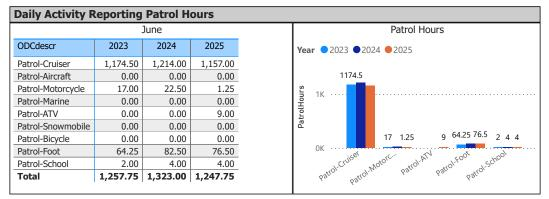
Data source: RMS Data Feed

Ontario Provincial Police, Professional Standards Bureau Commander Reports - File Manager System

#### Data source date:

07-Jul-2025

#### **Daily Activity Reporting**



Data source (Daily Activity Reporting System) date:

07-Jul-2025

Detachment: 6B - BRANT COUNTY Location code(s): 6B00 - BRANT COUNTY

Data source date: 07-Jul-2025



Pisposition_Type         Bail         Conference         Conviction         Diversion         NonConviction         NotAccepted         Total	June 2023 0 0 0 1 1 1 0 2 2		<b>2025</b> 0 0				June			
Bail Conference Conviction Diversion NonConviction NotAccepted <b>Total</b>	0 0 1 1 0 <b>2</b>	0 0 7 0	0							
Conference Conviction Diversion NonConviction NotAccepted <b>Total</b>	0 0 1 1 0 <b>2</b>	0 7 0	0		Conviction	Diversion	NonConvictio	on ●POATi	cket	
Conviction Diversion NonConviction NotAccepted <b>Total</b>	0 1 1 0 <b>2</b>	7 0								
Diversion NonConviction NotAccepted <b>Total</b>	1 1 0 <b>2</b>	0						22		
NonConviction NotAccepted Total	1 0 <b>2</b>		0							
NotAccepted Total	0 2	22	0		20					
Total	2		0	t						
		0	0	Ę						
Disposition_Type		29	1		15 ייייי ה					
Disposition_Type	YTD			Sum of Charactount	2					
	2023	2024	2025		10					
Bail	0	0	0				7			
Conference	0	0	0		2					
Conviction	0	8	0		5			•••••		
Diversion	2	0	0		1	1				
NonConviction	2	22	0							
NotAccepted	0	0	0		0	2023		24		2025
Total	4	30	1				202			LULU
outh Charge	s by D	ispos	ition a	and Occu	Irrence T	уре				
					Ju	une				
Year						2025			Total	
ОссТуре				Conviction	Diversion	NonConviction	NotAccepted	POATicket		
eTicket - Person				C	0	0	0	1	1	
						I	0	1	1	
									, 1	
					Y	TD				
						2025			Total	
Year OccType				Conviction						
				Conviction 0 0	Diversion 0	2025	NotAccepted	POATicket	Total	

The tables and chart on this page present summarized youth charges by disposition and occurrence type that have been recorded in the OPP Niche RMS application. Of note... the Niche data sourced for this report page only lists youth charges that have had a disposition type entered against them. Therefore, please be aware that the counts of youth charges entries on this report page are under stating the potential sum of youth charges that are in OPP Niche RMS.

#### Detachment: 6B - BRANT COUNTY

Location code(s): 6B00 - BRANT COUNTY

Area(s): 6002 - Brant East, 6003 - Brant West, 6006 - Paris, 6007 - Brant North, 6930 - Hwy 24, 6931 - Hwy 403 Data source date: 07-Jul-2025



2024       32       0         2025       34       1         vertice       0       0         2025       34       1         vertice       vertice       0         2023       2024       0         vertice       vertice       0         2023       2024       0         vertice       VTD       vertice         2023       2024       100         2024       156       0         2025       174       1         June         Vertice         Occurrences by Occurrence Type         Occurrences         Unfounded         100       3       0         2023       2024       156         2025       174       1       0         June         Vertice         Occurrences         Unfounded         Assault         1       0         Assault         1       0         Assault         1       0         Assault <th>2025</th>	2025
2023       37       0         2024       32       0         2025       34       1         YTD         YTD       0         YTD       0         YTD       0         YTD       0         YTD       YTD         YTD       YTD         YTD       0         YTD       0         YTD       YTD         YTD       0         YTD       100	2025
2024       32       0         2025       34       1         vertice       0       0         2025       34       1         vertice       vertice       0         2023       2024       0         vertice       vertice       0         2023       2024       0         vertice       VTD       vertice         2023       2024       100         2024       156       0         2025       174       1         June         Vertice         Occurrences by Occurrence Type         Occurrences         Unfounded         100       3       0         2023       2024       156         2025       174       1       0         June         Vertice         Occurrences         Unfounded         Assault         1       0         Assault         1       0         Assault         1       0         Assault <td>2025</td>	2025
YTD       YTD       YTD         fear       Occurrences       Unfounded         2023       180       3         2024       156       0         2025       174       1         June         Alertal Health Act Occurrences by Occurrence Type         Occurrences         Unfounded         Uniformation of the substructure of the substructu	2025
YTD       YTD         Year       Occurrences       Unfounded         2023       180       3         2024       156       0         2025       174       1         Vear       Occurrences by Occurrence Type       O         Vear       Occurrences       Unfounded         2023       2024       156         Vear       Occurrences       Unfounded         Vear       Occurrences       Unfounded         Vear       Occurrences       Unfounded         Attempt or threat of suicide       11       O         Fraud       1       O         Intimate Partner Violence       1       O         Mental health act       16       O         Person Well-Being Check       1       O	174
YTD       YTD         Year       Occurrences       Unfounded         2023       180       3         2024       156       0         2025       174       1         Vear       Occurrences by Occurrence Type       O         Vear       Occurrences       Unfounded         2023       2024       156         Vear       Occurrences       Unfounded         Vear       Occurrences       Unfounded         Vear       Occurrences       Unfounded         Attempt or threat of suicide       11       O         Fraud       1       O         Intimate Partner Violence       1       O         Mental health act       16       O         Person Well-Being Check       1       O	174
YTD       YTD       YTD         Year       Occurrences       Unfounded         2023       180       3         2024       156       0         2025       174       1         June         Vear       Occurrences by Occurrence Type         Vear       Occurrences         Vear       Occurrences         OccurrenceType         Occurrence Type         Occurrences       Unfounded         4       1       0         Assault       1       0         Attempt or threat of suicide       11       0         Fraud       1       0         Intimate Partner Violence       1       0         Person Well-Being Check       1       0	174
YTD       YTD         Year       Occurrences       Unfounded         2023       180       3         2024       156       0         2025       174       1         Unfounded         2023       2024         Occurrences       Unfounded         2025       174       1         Unifounded         2023       2024	
Year       Occurrences       Unfounded         2023       180       3         2024       156       0         2025       174       1         Mental Health Act Occurrences by Occurrence       Type         June         Year       2025         OccurrenceType       Occurrences       Unfounded         Year       2025       Occurrences       Unfounded         Year       2023       2024         Year       2025       2024       2024         Year       100       10       100         Attempt or threa	
Year       Occurrences       Unfounded         2023       180       3         2024       156       0         2025       174       1         Mental Health Act Occurrences by Occurrence Type       June         Year       2025         OccurrenceType       Occurrences       Unfounded         Year       2025         OccurrenceType       Occurrences       Unfounded         Attempt or threat of suicide       11       0         Attempt or threat of suicide       11       0         Fraud       1       0         Intimate Partner Violence       1       0         Mental health act       16       0         Person Well-Being Check       1       0	
2023       180       3         2024       156       0         2025       174       1         Presenverse         June         Year       2025         Occurrences by Occurrence Type         Occurrences by Occurrences         June         Year       2025         Occurrences       Unfounded         1       0       0         Assault         1       1         1       0       0         Assault         1       0         Assault       1       0         Intimate Partner Violence       1       1         Intimate Partner Violence       1       0         Person Well-Being Check       1       0	
2024       156       0         2025       174       1         2025       174       1         999       0       3       0         2023       2024       2023       2024    Aental Health Act Occurrences by Occurrence Type          June         Year       2025         Occurrences       Unfounded         Year       2025       0         Occurrences       Unfounded             Year       0       0         Assault       1       0         Assault       1       0         Assault       1       0         Fraud       1       1         Intimate Partner Violence       1       1         Mental health act       16       0         Person Well-Being Check       1       0	
2025       174       1         2025       174       1         Image: Second stress of the second str	
Year     2023     2024       Year     2024       Year     2024       Occurrences by Occurrence Type       Occurrences     Unfounded       1     0       Assault     1     0       Assault     1     0       Fraud     1     1       Intimate Partner Violence     1     0       Mental health act     16     0       Person Well-Being Check     1     0	· · · · · · · · · · · · · · · · · · ·
Year     2023     2024       Year     2024       Year     2024       Occurrences by Occurrence Type       Occurrences     Unfounded       1     0       Assault     1     0       Assault     1     0       Fraud     1     1       Intimate Partner Violence     1     0       Mental health act     16     0       Person Well-Being Check     1     0	· · · · · · · · · · · · · · · · · · ·
Year     2023     2024       Year       Occurrences by Occurrences       June       Year       Occurrences       Unfounded       Assault     1       1     0       Assault     1       1     1       Fraud     1       Intimate Partner Violence     1       Mental health act     16       Person Well-Being Check     1	· · · · · · · · · · · · · · · · · · ·
Year     2023     2024       Year     2024       Year     2024       Occurrences by Occurrence Type       Occurrences     Unfounded       1     0       Assault     1     0       Assault     1     0       Fraud     1     1       Intimate Partner Violence     1     0       Mental health act     16     0       Person Well-Being Check     1     0	2025
June       Year     2025       OccurrenceType     Occurrences       1     0       Assault     1       Attempt or threat of suicide     11       Fraud     1       Intimate Partner Violence     1       Mental health act     16       Person Well-Being Check     1	
June       Year     2025       OccurrenceType     Occurrences       1     0       Assault     1       Attempt or threat of suicide     11       Fraud     1       Intimate Partner Violence     1       Mental health act     16       Person Well-Being Check     1	
Year2025OccurrenceTypeOccurrencesUnfounded10Assault10Attempt or threat of suicide110Fraud11Intimate Partner Violence10Mental health act160Person Well-Being Check10	
OccurrenceTypeOccurrencesUnfounded10Assault10Attempt or threat of suicide110Fraud111Intimate Partner Violence10Mental health act160Person Well-Being Check1	
Image: constraint of the second sec	
Assault10Attempt or threat of suicide110Fraud11Intimate Partner Violence10Mental health act160Person Well-Being Check10	
Attempt or threat of suicide110Fraud11Intimate Partner Violence10Mental health act160Person Well-Being Check10	
Fraud1Intimate Partner Violence1Mental health act16Person Well-Being Check1	
Intimate Partner Violence10Mental health act160Person Well-Being Check10	
Person Well-Being Check 1 0	
lotal 34 1	
Threats10Trespass to property act10Total341	

Location code(s): 6B00 - BRANT COUNTY

Area(s): 6002 - Brant East, 6003 - Brant West, 6006 - Paris, 6007 - Brant North, 6930 - Hwy 24, 6931 - Hwy 403 Data source date: 07-Jul-2025

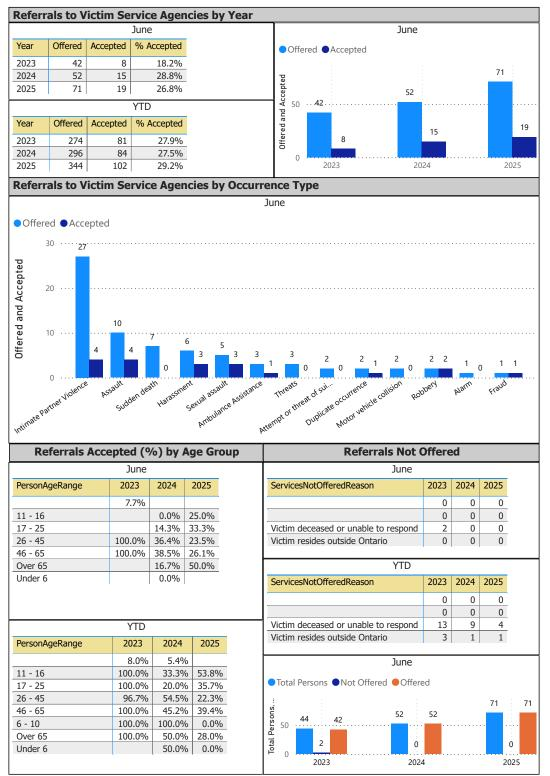


Overdose Occurrence	es								
	June					YTD			
Fatal	2023	2024	2025		Fatal	2023	2024	2025	
🖃 Fatal	0	0	0		🖂 Fatal	2	0	2	
non-opioid overdose	0	0	0		non-opioid overdose	0	0	1	
opioid overdose	0	0	0		opioid overdose	2	-	1	
non-Fatal	0	0	1		🖻 non-Fatal	1	0	2	
non-opioid overdose	0	0	0		non-opioid overdose	0	0	0	
opioid overdose	0	0	1		opioid overdose	1	-	2	
Total	0	0	1		Total	3	0	4	
Fatal Overdose Occu	rrences				Non-Fatal Overdose	Occurre	nces		
	June					June			
non-opioid overdose	opioid ov	rdose	9		non-opioid overdose	opioid ov	/erdose	9	
1.0					0 Doccurrences				1
0.0	2024			2025	0	2024			2025

Detachment: 6B - BRANT COUNTY Location code(s): 6B00 - BRANT COUNTY

Area(s): 6002 - Brant East, 6003 - Brant West, 6006 - Paris, 6007 - Brant North, 6930 - Hwy 24, 6931 - Hwy 403 Data source date: 07-Jul-2025





#### Detachment: 6B - BRANT COUNTY

Location code(s): 6B00 - BRANT COUNTY

Area(s): 6002 - Brant East, 6003 - Brant West, 6006 - Paris, 6007 - Brant North, 6930 - Hwy 24, 6931 - Hwy 403 Data source date: 07-Jul-2025

#### **OPP Detachment Board Report**

**Report Information Page** 

#### **Report Data Source Information:**

#### **Data Sources Utilized**

- Niche RMS CTSB Data Feed
- Collision Reporting System (eCRS)
- POIB File Manager
- Daily Activity Reporting System

#### Niche RMS

RMS data presented in this report is dynamic in nature and any numbers may change over time as the OPP continue to investigate and solve crime.

The following report tabs acquire their data from the OPP Niche RMS - CTSB Data Feed Complaints (Public Complaints Section Only)

- •
- Charges Warnings •
- Violent Crime
- •
- Property Crime •
- Drug Crime Clearance Rate •
- •
- Unfounded Other Crime
- •
- Youth Charges • MHA – Mental Health Act
- Overdose •
- Victim Services

#### **Collision Reporting System (eCRS)**

Traffic related data for Collisions and Fatalities are collected from the OPP eCRS application.

The following report tabs acquire their data from the OPP eCRS (Collision Reporting System)

- Collisions
- Fatalities .

#### DAR (Daily Activity Reporting)

Patrol hours are collected from the OPP DAR application.

The following report tabs acquire their data from the OPP DAR (Daily Activity Reporting)

Complaints (Patrol Hours Section Only)